TECHNICAL SPECIFICATION

DOOR CONTROL

Overhead Surface Mounted Door Closer

EN 2-4 power adjustable overhead surface mounted door closer with standard arm

Product Code

LID5003

Dimension

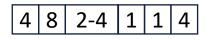
Length :182mm Width :39.5mm Depth :62.5mm

Specification

Spring power EN 2-4 adjustable size Power adjustment by position Conforming to BS EN 1154,CE marked Suitable for door width from 850 to 1100mm Non-handed design with adjustable closing speed and latching speed Suitable for regular, parallel arm and transom mounting application Supplied with suitable screws and fixings

Quality and performance

Successfully type tested for conformity to all the requirements of BS EN1154:1996



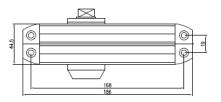
UL/cUL listed for up to 3 Hours UL10C Positive Pressure Rated

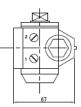


Finishes SIL - Silver BLK - Black WHT - White

*Special finish available upon request subject to minimum order quantity







Lockron Architectural Hardware (UK) LTD

Kemp House 160 City Road London ECV1 2NX United Kingdom